

KEMENTERIAN KEWANGAN MALAYSIA

USER MANUAL

MALAYSIAN GOVERNMENT TAX MANAGEMENT AND INFORMATION SYSTEM (MYCUKAI)

TREASURY AUTHENTICATION SYSTEM (TERAS)

ACCOUNT ACTIVATION GUIDE



CONTENTS

| 2.1 | Register Account | . 2 |
|-----|----------------------------|-----|
| 2.0 | MyCukai Account Activation | 2 |
| 1.0 | INTRODUCTION | 1 |



1.0 INTRODUCTION

The Treasury Authentication System (TERAS) provides a user authentication platform through the following methods

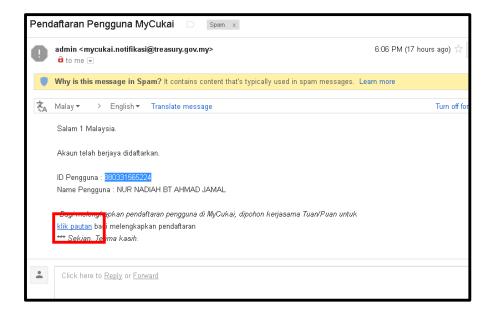
a) Password

Validation requests based on usernames and associated passwords are considered to be only known to a particular user.

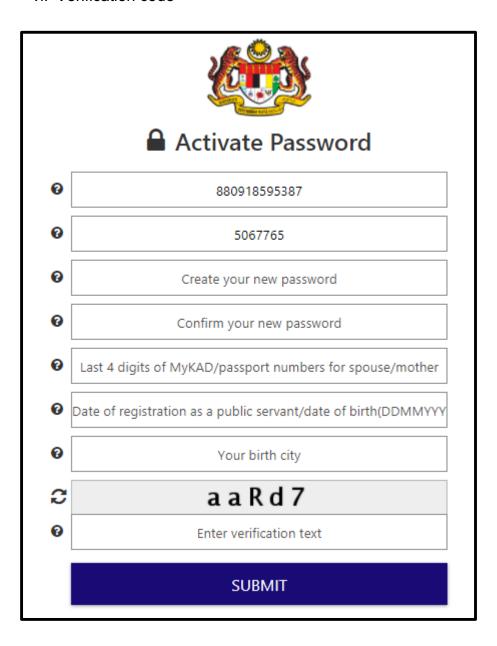
2.0 MYCUKAI ACCOUNT ACTIVATION

2.1 ACTIVATION ACCOUNT

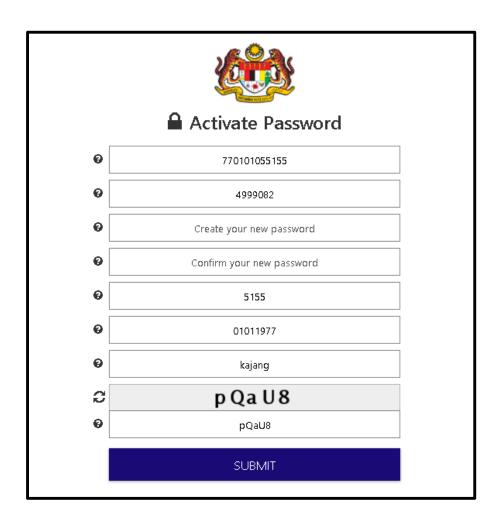
- 1. User must check their email inbox to activate MyCukai account, please click on the link below. You will be directed to MyCukai portal.
- 2. Click on hyperlink Klik Pautan.



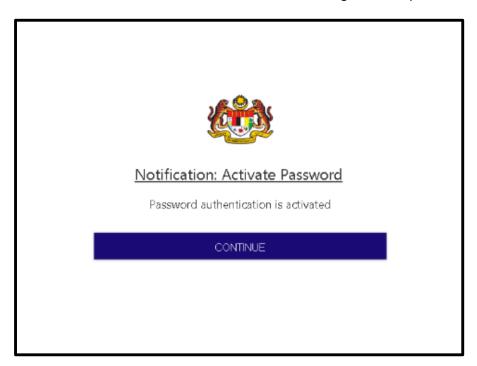
- 3. Enter the following information to complete the registration for password activation;
 - i. MyKad number
 - ii. Password
 - iii. Last 4 digits of MyKad number
 - iv. Date of birth
 - v. City
 - vi. Verification code



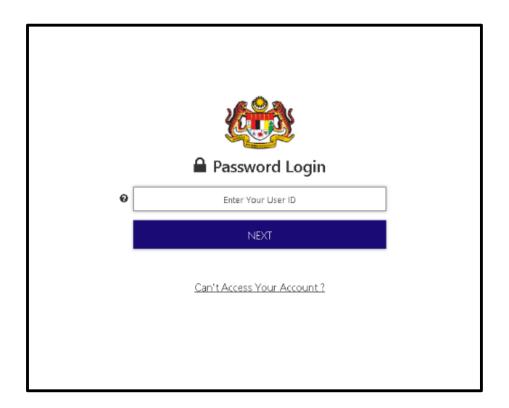
4. Click **Submit** after all the information entered.



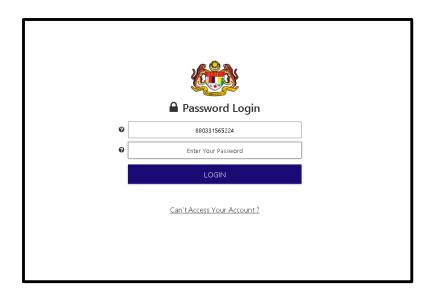
5. Password is activated. Click continue to continue registration process.



6. Enter user ID (MyKad number / Email). Click Next.



7. Enter Password. Then, Click Login.



8. Registration is activated.

